

25 October 2020

☐ As of 0:00, 25 October 2020, the total number of confirmed cases is 25,836 (including 3,638 imported cases), of which 23,869 cases have been discharged from isolation. There are 50 new local cases, 11 new imported cases, and 0 new deaths.

Local transmission cases, as of 0:00, 25 October (cumulative since 3 January 2020)

	Total	City								
	iOtai	Seoul	Busan	Daegu	Incheon	Gwangju	Daejeon	Ulsan	Sejong	
New	50	17	1	0	0	0	1	1	0	
Cumulative	22,198	5,354	532	7,060	913	447	393	119	61	
	Province									
	Gyeonggi	Gangwon	Chung- buk	Chung- nam	Jeon- buk	Jeon- nam	Gyeong- buk	Gyeong- nam	Jeju	
New	27	0	0	2	0	0	0	1	0	
Cumulative	4,479	216	143	459	114	137	1,512	220	39	

Imported cases, as of 0:00, 25 October (cumulative since 3 January 2020)

	Region/Country								confirmed	Nationality	
	Total	China	Asia ex-China	Europe	America	Africa	Oceania	Point of Entry	Community	Korean	Other
New	11	0	6	4	0	1	0	9	2	3	8
Total	3,638	26 (0.7%)	1,826 (50.3%)	647 (17.8%)	1,024 (28.1%)	100 (2.7%)	15 (0.4%)	1,704 (46.8%)	1,934 (53.2%)	2,076 (57.1%)	1,562 (42.9%)

X Asia excluding China: Japan 1, Bangladesh 2, Nepal 2, UAE 1, Kuwait 2 / Europe: France 2, Germany 1 / America: US 6

Case status, as of 0:00, 25 October (cumulative since 3 January 2020)

	Discharged from isolation	Under isolation	Severe/critical cases	Deceased
As of 0:00 24 October (Sat)	23,834	1,484	60	457
As of 0:00 25 October (Sun)	23,869	1,510	53	457
Difference	(+)35	(+)26	(-)7	0

^{*} Based on case data reported to the KDCA

Overall case and test status, as of 0:00, 25 October (cumulative since 3 January 2020)

Period			Tested positiv	Tacting in	Tested negative			
(since 3 Jan)	Total	Confirmed	Discharged from isolation	Under isolation	Deceased		(PCR)	
As of 0:00 24 October (Sat)	2,540,679	25,775	23,834	1,484	457	21,888	2,493,016	
As of 0:00 25 October (Sun)	2,546,146	25,836	23,869	1,510	457	21,682	2,498,628	
Difference	+5,467	+61	+35	+26	0	-206	+5,612	

^{*} Based on case data reported to the KDCA

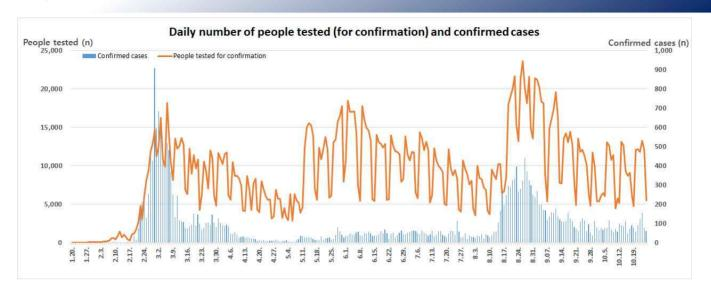
^{**} Severe/Critical: patients treated with high flow oxygen therapy, mechanical ventilator, ECMO (Extracorporeal Membrane Oxygenation), CRRT (Continuous Renal Replacement Therapy)

^{*} Figures subject to correction based on findings from epidemiological investigations

^{**} Testing in progress includes number of completed tests with negative results that are being recorded with delays ** Figures subject to correction based on findings from epidemiological investigations



25 October 2020



Regional distribution of cases, as of 0:00, 25 October (cumulative since 3 January 2020)

Domina	New	cases	Total cases	(0/)	Incidence rate*
Region	Local	Imported	Total cases	(%)	(per 100,000)
Seoul	17	0	5,807	(22.48)	59.66
Busan	1	0	589	(2.28)	17.26
Daegu	0	1	7,150	(27.67)	293.46
Incheon	0	0	1,019	(3.94)	34.47
Gwangju	0	0	509	(1.97)	34.94
Daejeon	1	0	429	(1.66)	29.10
Ulsan	1	0	158	(0.61)	13.77
Sejong	0	0	78	(0.30)	22.79
Gyeonggi	27	0	5,153	(19.95)	38.87
Gangwon	0	0	246	(0.95)	15.97
Chungbuk	0	0	184	(0.71)	11.50
Chungnam	2	0	529	(2.05)	24.92
Jeonbuk	0	0	160	(0.62)	8.80
Jeonnam	0	0	181	(0.70)	9.71
Gyeongbuk	0	0	1,578	(6.11)	59.27
Gyeongnam	1	1	303	(1.17)	9.01
Jeju	0	0	59	(0.23)	8.80
Border Screening	0	9	1,704	(6.60)	-
Total	50	11	25,836	(100)	49.83

^{*} Total (cumulative) number of cases reported since January 2020 of region / Population of region (based on resident registration data of the Ministry of the Interior as of January 2020)

^{*} Incidence rate based on the number of confirmed cases with the address of the reporting institution



25 October 2020

Major local clusters as of 12:00 today (25 October 2020)

Cluster	Location	New cases	Total cases	Note
Family in Guro-gu	Seoul	3	12	Index and Family (4) Acquaintance and their family (8)
Dance school in Bucheon-si	Geyonggi Province	11	15	Users (13) Acquaintance and their family (2)
Hangbokhae Nursing Home	Gyeonggi Province	3	49	Residents (24) including index case Staff (15) Further transmission on: - Family (9) - Acquaintance (1)
Healthcare facility in Gunpo-si and care facility in Anyang-si	Gyeonggi Province	3	40	Family in Anyang-si (4) Namcheon Hospital Care workers and staff (3) Patients and facility users (7) Senior World Day Care Center Care workers and staff (5) Patients and facility users (10) Family/friends (8) Osan Medical Rehabilitation Nursing Hospital Patients and facility users (3)
Textile company in Yangju-si	Gyeonggi Province	3	21	Family (6) including index case Coworkers (15)
Social gathering in Cheonan	Chungnam Province	2	26	Social gathering (4) including index case Index case's family (1) Sauna visitors (8) Sauna staff (1) Sauna visitor's family (10) Colleagues of Sauna visitor's family (2)

^{*} The specific figures may differ from the daily reported statistics or figures disclosed by local municipalities due to factors such as report timing and differences in the time period considered



25 October 2020

AGE DISTRIBUTION OF SEVERE/CRITICAL CASES

10.12 10.13 10.14 10.15 10.16 10.17 10.18 10.19 10.20 10.21 10.22 10.23 10.24 10.25

Total 83 86 81 77 78 78 77 78 71 70 62 62 60 53

	Severe/Critical	(%)
Total	53	(100.0)
80 and above	12	(22.6)
70-79	22	(41.5)
60-69	13	(24.5)
50-59	3	(5.7)
40-49	3	(5.7)
30-39	0	(0.0)
20-29	0	(0.0)
10-19	0	(0.0)
0-9	0	(0.0)

^{*} Severe/Critical: patients treated with high flow oxygen therapy, mechanical ventilator, ECMO (Extracorporeal Membrane Oxygenation), CRRT (Continuous Renal Replacement Therapy)

^{*} ICU treatment is decided based on the need for intensive care based on factors such as clinical condition and presence of any underlying medical condition and may differ from severe and critical case classification criteria. The number of severe/critical cases may not match the number of patients in ICU.



25 October 2020

Confirmed cases by gender and age group

		Now sasas	(0/)	Total cases	(0/)	Incidence rate*
		New cases (%)		Total Cases	(%)	(per 100,000)
Total		61	(100)	25,836	(100)	49.83
Sex	Male	26	(47.62)	12,029	(46.56)	46.51
Sex	Female	35	(57.38)	13,807	(53.44)	53.14
	80 or above	4	(6.56)	1,119	(4.33)	58.92
	70-79	1	(1.64)	2,076	(8.04)	57.55
	60-69	6	(9.84)	4,124	(15.96)	65.00
	50-59	9	(14.75)	4,747	(18.37)	54.77
Age	40-49	11	(18.03)	3,459	(13.39)	41.23
	30-39	8	(13.11)	3,175	(12.29)	45.07
	20-29	10	(16.39)	5,065	(19.60)	74.42
	10-19	7	(11.48)	1,417	(5.48)	28.68
	0-9	0	(0.00)	654	(2.53)	15.76

^{*} Total (cumulative) number of cases reported since January 2020 by sex and age / Population by sex and age (based on resident registration data of the Ministry of the Interior as of January 2020)

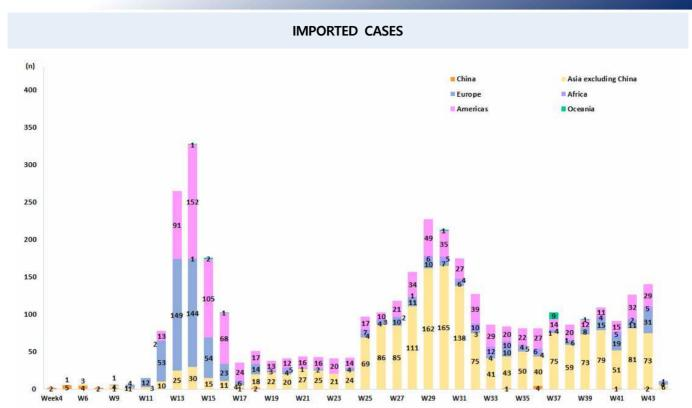
Deaths by gender and age group

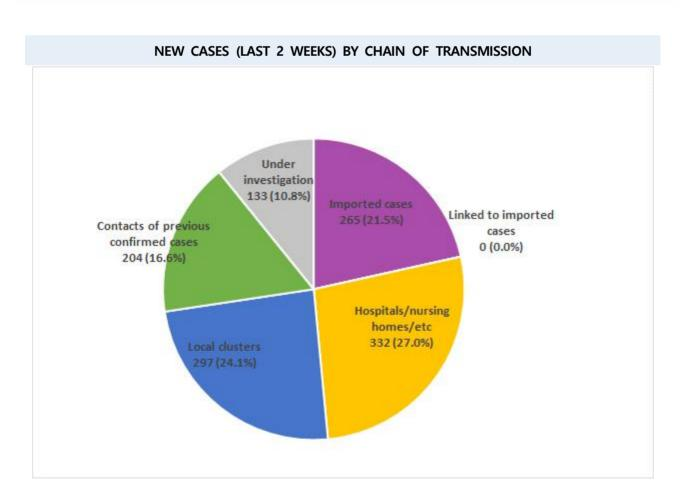
		New deaths	(%)	Total deaths	(%)	Case fatality rate (%)
Total		0	(0.00)	457	(100)	1.77
Sex	Male	0	(0.00)	244	(53.39)	2.03
Sex	Female	0	(0.00)	213	(46.61)	1.54
	80 or above	0	(0.00)	230	(50.33)	20.55
	70-79	0	(0.00)	147	(32.17)	7.08
	60-69	0	(0.00)	53	(11.60)	1.29
	50-59	0	(0.00)	21	(4.60)	0.44
Age	40-49	0	(0.00)	4	(88.0)	0.12
	30-39	0	(0.00)	2	(0.44)	0.06
	20-29	0	(0.00)	0	(0.00)	0.00
	10-19	0	(0.00)	0	(0.00)	0.00
	0-9	0	(0.00)	0	(0.00)	0.00

^{*} Case fatality rate (CFR) = Number of deaths / Number of confirmed cases x 100



25 October 2020







25 October 2020

REGIONAL DISTRIBUTION AND EPIDEMIOLOGICAL LINKS OF CONFIRMED CASES

Confirmed cases											
				Cl	usters						
Region	Total	Imported cases	Sub- total	Shin- cheonji cluster	Other local clusters	Imported related	Other*	Under investigation	New cases	Other major clusters	
Seoul	5,807	453	3,193	8	3,112	73	1,119	1,042	17	Past large clusters: • Sarang Jeil Church (1173)	
Busan	589	57	421	12	354	55	54	57	1	• Aug 15 Seoul rallies (647) • Nightclubs (277)	
Daegu	7,150	90	5,375	4,512	859	4	934	751	1	Richway (210) Guro-gu call center	
Incheon	1,019	106	667	2	657	8	132	114	0	(170) • Coupang fulfillment center (152)	
Gwangju	509	62	383	9	368	6	34	30	1	• Gwangju door-to-door sales (150)	
Daejeon	429	36	251	2	249	0	91	51	1	• Fitness/sport facility in Cheonan (123)	
Ulsan	158	39	83	16	63	4	22	14	1	Newly planted churches group (119)	
Sejong	78	17	47	1	45	1	10	4	0	Recent clusters: • SRC Rehabilitation	
Gyeonggi	5,153	674	3,000	29	2,905	66	830	649	27	Hospital Care facilities in Gunpo/Anyang	
Gangwon	246	30	147	17	129	1	41	28	0	Pyeonggang Clinic in Busan	
Chung- buk	184	41	89	6	76	7	29	25	0	Haetteurak Convalescent Hospital Master Plus Hospital	
Chung- nam	529	70	322	0	321	1	81	56	2	Master Plus Hospital Haengbokhae Nursing Home	
Jeonbuk	160	46	71	1	70	0	26	17	0	Chuseok family gathering in Daejeon	
Jeonnam	181	44	104	1	101	2	23	10	0	Social gathering in Gangnam/Seocho Social gathering in	
Gyeong- buk	1,578	66	1,171	565	606	0	200	141	0	Cheonan • Textile company in	
Gyeong- nam	303	83	176	32	141	3	21	23	2	Yangju-si • Family in Guro-gu • Sammo Sporex in	
Jeju	59	20	13	0	12	1	20	6	0	Kwanak-gu ON Convalescent	
Ports of Entry	1,704	1,689	0	0	0	0	0	0	9	Hospital	
Total	25,836 (%)	3,638 (14.1)	15,514 (60.0)	5,213 (20.2)	10,069 (39.0)	232 (0.9)	3,666 (14.2)	3,018 (11.7)	61		

^{*} Includes contacts of confirmed cases

^{**} The interim classification is based on the reporting location, which may change depending on further epidemiological investigation.